O ICOM

HF/50MHz TRANSCEIVER

IC-7300

Revolutionary

The Real HF Fun Starts Here



IC-7300 – The Innovative HF Transceiver with High Performance Real-Time Spectrum Scope

■ Class Leading Real-Time Spectrum Scope

The IC-7300's real-time spectrum scope is class-leading in resolution, sweep speed and dynamic range. While listening to received audio, you can check the real-time spectrum scope and quickly move to an intended signal. When you first touch the scope screen around the intended signal, the touched part is magnified. A second touch of the scope screen changes the operating frequency and allows you to accurately tune.

■ Real-Time Spectrum Scope Specifications

Scope system	FFT (Fast Fourier Transform)	
Sweep speed	Max. 30 frames/second (approx.), Selectable from slow, mid or fast	
Span width	5 kHz–1000 kHz	
Resolution*	1 pixel minimum (approximately)	
Waveform display area (vertical axis)	80 dB	
Reference level adjustment	-20 dB to +20 dB	
Peak level hold function (Max. hold)	ON/OFF/last 10 seconds	
Other functions	Averaging indication Touch screen operation VBW (Video Band Width) adjustment	

^{*} Number of pixels shown at the 60 dB level, when receiving a signal.

■ High-Resolution Waterfall Function

The combination of the waterfall function and the real-time spectrum scope assists in maximum receive performance of the IC-7300 and increases QSO opportunities without missing weak signals. The waterfall function shows a change of signal strength over a period of time and allows you to find weak signals that may not be apparent on the spectrum scope.



Spectrum scope + Waterfall

■ Audio Scope Function

The audio scope function can be used to observe various AF characteristics such as microphone compressor level, filter width, notch filter width and keying waveform in the CW mode. Either the transmit or receive audio can be displayed on the FFT scope with the waterfall function and the oscilloscope.



FFT scope/Oscilloscope



RF Direct Sampling System

The IC-7300 employs an RF direct sampling system. RF signals are directly converted to digital data and processed in the FPGA (Field-Programmable Gate Array), making it possible to simplify the circuit construction. This system is a leading technology making an epoch in amateur radio.

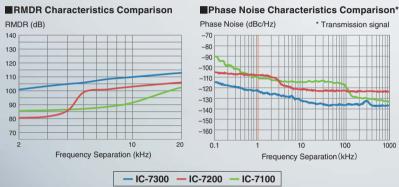
New "IP+" Function

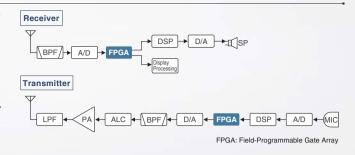
The new "IP+" function improves 3rd order intercept point (IP3) performance. When a weak signal is received adjacent to strong interference, the AD converter is optimized against signal distortion.

Class Leading RMDR and Phase Noise Characteristics

The IC-7300's RMDR is improved to about 100 dB* (typical value) and Phase Noise characteristics are improved about 20 dB (at 2 kHz frequency separation) compared to the IC-7200. The superior Phase Noise characteristics reduce noise components in both receive and transmit signals.


* At 2 kHz frequency separation (received frequency: 14.2 MHz, MODE: CW, IF BW: 500 Hz)





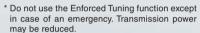
15 Discrete Band-Pass Filters

The IC-7300 has 15 discrete RF bandpass filters. The RF signal is only passed through one of the bandpass filters, while any out of range signals are rejected. High Q factor coils are used to minimize the loss in the RF band-pass filters.



Built-In Automatic Antenna Tuner

The antenna tuner memorizes its settings based on your transmit frequency, so that it can rapidly tune when you change operating bands. The Enforced Tuning function* allows a wide range of temporary antennas to be tuned.







The large 4.3 inch color TFT touch LCD offers intuitive operation. Using the software keypad of the touch screen, you can easily set various functions and edit memory contents.







q w e r t y u i o p CLR
a s d f g h j k l l abl
t z x c v b n m NT
bb012 @ / SPACE , S

Memory name entry screen

Multi-Dial Knob for Smooth Operation

The combination of the multi-dial knob and the touch screen offers quick and smooth operation. When you push the multi-dial knob, menu items are shown on the right side of the display. You can select an item with a touch of the screen and adjust levels by turning the multi-dial knob.



Superior Sound Quality

To offer superior sound quality, a new speaker unit has been incorporated and is allocated dedicated space in the aluminum die-cast chassis.





Newly designed speaker unit

SD Memory Card Slot for Saving Data

The IC-7300 can store various content on an SD card such as received and transmitted audio, voice memories, RTTY/CW memories, RTTY decode logs and captured screen images. Personal and firmware update data can also be stored on the SD card for easy setting.

Other features

- New HM-219 hand microphone supplied
- A large and effective cooling fan system
- A multi-function meter
- 101 memory channels (99 regular, 2 scan edges)
- Optional RS-BA1 IP remote control software (the spectrum scope with the waterfall can be observed)
- CW functions: Full break-in, CW reverse, CW auto tuning



Actual size

IC-7300

SPECIFICATIONS

GENERAL				
Frequency coverage	(Unit: MHz)			
Receiver*1	0.030-74.8003			
Transmitter*1	10.100-10.150, 24.890-24.99		18.068–18.168, 00, 50.000–54.	21.000-21.450 .000
*1 USA version. Varies according to *3 Guaranteed range: 0.500-29.999			ands are not g	uaranteed.
Mode	SSB, CW, RTTY, AM, FM			
Number of channels	101 (99 regular, 2 scan edges)			
Antenna connector	SO-239 (50 Ω)			
Power supply requirement	13.8 V DC ±15%			
Downer consumption Tx	21 A (at 100 W output power)			
Power consumption Rx	0.9 A typical (Standby), 1.25 A (Maximum audio)			
Operating temperature range	-10 °C to +60 °	C; 14 °F to 140	°F	
Frequency stability	Less than ±0.5 ppm (-10°C to +60°C; 14°F to 140°F)			
Frequency resolution	1 Hz			
Dimensions (projections not included)	240 × 94 × 238 mm; 9.4 × 3.7 × 9.4 in (W × H × D)			
Weight (approximately)	4.2 kg; 9.3 lb			
TRANSMITTER				
Output power (HF/50 MHz)	SSB/CW/FM/RTTY: 2-100 W, AM: 1-25 W			
SSB	Digital P.S.N. modulation			
Modulation system AM FM	Digital Low power modulation			
	Digital Reactance modulation			
Spurious emissions	HF bands: Less than -50 dB,			
	50 MHz band: Less than -63 dB			
Carrier suppression	More than 50 dB			
Unwanted sideband	More than 50 dB			
Microphone impedance	600 Ω			
RECEIVER				
Receiver system	Direct Samplin	Direct Sampling Superheterodyne		
Intermediate frequency	36 kHz			
Sensitivity*4	0.5- 1.8 MHz	1.8-29.999 MHz	28.0-29.7 MHz	50 MHz band
SSB/CW (BW: 2.4 kHz at 10 dB S/N)	_	0.16 μV	_	0.13 μV
AM (BW: 6 kHz at 10 dB S/N)	12.6 μV	2.0 μV	_	1.0 µV
FM (BW:15 kHz at 12 dB SINAD)			0.5 μV	0.25 μV
Squelch sensitivity*4 (Threshold)	SSB: Less than 5.6 µV, FM: Less than 0.3 µV			
*4 HF: Preamp 1 ON, 50 MHz: Prear		• '	'	

CW (BW: 500 Hz) 500 Hz/-6 dB 700 Hz/-40 dB RTTY (BW: 500 Hz) 500 Hz/-6 dB 800 Hz/-40 dB 10 kHz/-40 dB AM (BW: 6 kHz) 6.0 kHz/-6 dB 12.0 kHz/-6 dB FM (BW: 15 kHz) HF bands: More than 70 dB 50 MHz band: More than 70 dB (Except for ADC Aliasing) Spurious and image rejection ratio

More than

2.4 kHz/-6 dB

Audio output power More than 2.5 W (at 10% distortion with an 8 Ω load, 1 kHz)

TUNER	
Frequency range	1.9-50 MHz bands
Matching impedance range	16.7 Ω-150 Ω unbalanced (VSWR better than 1: 3)
Tuning accuracy	VSWR 1: 1.5 or less
Tuning time	2-3 seconds (Maximum 15 seconds)

All stated specifications are subject to change without notice or obligation.



HM-219

SP-38

High quality audio

and matching height Max. input: 7 W

HAND

OPTIONS Some options may not be available in some countries. Please ask your dealer for details



13.8 V DC, 25 A max. output.











AUTOMATIC

TUNING ANTENNA



EXTERNAL SPEAKERS





SP-33 Wooden box speaker Max. input: 5 W

SP-34 4 audio filters; headphone jack Max. input: 5 W





SP-23

4 audio filters.

headphone iack

Max. input: 5 W





and a low cut function.

MB-118



CT-17

microphone.





• MB-123 CARRYING HANDLE

• OPC-420 CONTROL CABLE for connection with AH-4 (10 m)

• OPC-2321 CONTROL CABLE for connection with AH-740 (6 m)

• OPC-599 CABLE ADAPTER Converts 13-pin ACC connector to 7-pin + 8-pin ACC connectors.

Supplied accessories: (May differ depending on version) • Hand microphone, HM-219 • DC power cable • Fuses • Plugs

Icom, Icom Inc. and the Icom logo are registered trademarks of Icom Incorporated (Japan) in Japan, the United States, the United Kingdom, Germany, France, Spain, Russia, Australia, New Zealand and/or other countries. This product includes "zlib" and "libpng" open source software, and is licensed according to the open source software license.

ICOM Inc. 1-1-32, Kamiminami, Hirano-Ku, Osaka 547-0003, Japan Phone: +81 (06) 6793 5302 Fax: +81 (06) 6793 0013

www.icom.co.jp/world

Count on us!

Icom America Inc.

Selectivity (sharp filter shape)

SSB (BW: 2.4 kHz)

12421 Willows Road NE, Kirkland, WA 98034, U.S.A. Phone: +1 (425) 454-8155 +1 (425) 454-1509 E-mail: sales@icomamerica.com

Icom Canada

Glenwood Centre #150-6165 Highway 17A, Delta, B.C., V4K 5B8, Canada Phone: +1 (604) 952-4266 Fax: +1 (604) 952-0090 E-mail: info@icomcanada.com URL: http://www.icomcanada.com

Icom Brazil

Rua Itororó, 444 Padre Eustáquio Belo Horizonte MG. CEP: 30720-450, Brazil Phone: +55 (31) 3582 8847 Fax: +55 (31) 3582 8987 E-mail: sales@icombrazil.com

Icom (Europe) GmbH

Communication Equipment
Auf der Krautweide 24
65812 Bad Soden am Taunus, Germany
Phone: +49 (6196) 76685-0
Fax: +49 (6196) 76685-50 E-mail: info@icomeurope.com URL: http://www.icomeurope.com

Icom Spain S.L.

Ctra. Rubi, No. 88 "Edificio Can Castanyer Bajos A 08174, Sant Cugat del Valles, Barcelona, Spain Phone: +34 (93) 590 26 70 Fax: +34 (93) 589 04 46 E-mail: icom@icomspain.com URL: http://www.icomspain.com

Icom (UK) Ltd.

Blacksole House, Altira Park Herne Bay, Kent, CT6 6GZ, U.K. Phone: +44 (0) 1227 741741 Fax: +44 (0) 1227 741742 E-mail: info@icomuk.co.uk URL: http://www.icomuk.co.uk

Icom France s.a.s.

Less than

3.4 kHz/-40 dB

Zac de la Plaine, 1 Rue Brindejonc des Moulinais, BP 45804, 31505 Toulouse Cedex 5, France Phone: +33 (5) 61 36 03 03 Fax: +33 (5) 61 36 03 00 E-mail: icom@icom-france.com URL: http://www.icom-france.com

Icom (Australia) Pty. Ltd.

Unit 1 / 103 Garden Road, Clayton, VIC 3168 Australia Phone: +61 (03) 9549 7500 Fax: +61 (03) 9549 7505 E-mail: sales@icom.net.au
URL: http://www.icom.net.au

Shanghai Icom Ltd.

No. 101, Building 9, Caifuxingyuan Park, No. 188 Maoting Road, Chedun Town, Songjiang District, Shanghai, 201611, China Phone: +86 (021) 6153 2768 Fax: +86 (021) 5768 9987 E-mail: bjicom@bjicom.com URL: http://www.bjicom.com

Your local distributor/dealer: